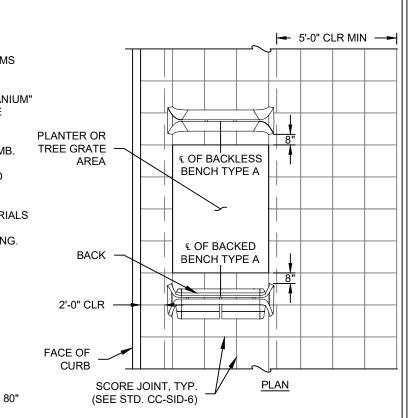
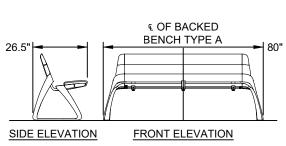
NOTES: APPLIES TO ALL STREETSCAPE TYPES. BENCH SHALL BE "REST" BY LANDSCAPE FORMS WITH ONE DIVIDER, OR APPROVED EQUAL. BENCH POWDERCOAT COLOR SHALL BE "TITANIUM" WITH ANTI-GRAFFITI COATING BY LANDSCAPE FORMS, OR APPROVED EQUAL. BENCH SHALL BE INSTALLED LEVEL AND PLUMB. 4. REFER TO MANUFACTURER'S RECOMMENDED 5. METHOD FOR INSTALLATION. BENCH SHALL BE CONSTRUCTED WITH MATERIALS AND FASTENERS THAT ARE RESISTANT TO VANDALISM, RUST, OXIDATION, AND LOOSENING. SEE STANDARD DETAIL CC-SID-8 FOR ADA COMPLIANCE GUIDELINES. 20.75" SIDE ELEVATION 26.5"

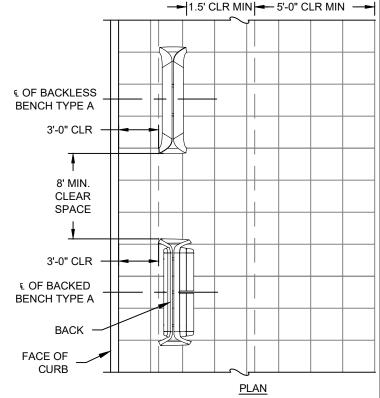


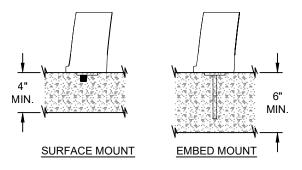


€ OF BACKLESS

BENCH TYPE A

FRONT ELEVATION







CITY CENTER BENCH TYPE A

DRAWING NUMBER CC-SID-9 SCALE. NONE REVISION DATE 03/22 DEPARTMENT

CC-SID-9-City-Center-Bench-Type-A.dwg